UNIVERSITY OF CAMBRIDGE INTERNATIONAL EXAMINATIONS General Certificate of Education Ordinary Level

CHEMISTRY

Paper 4 Alternative to Practical



5070/04 May/June 2005

1 hour

Candidates answer on the Question Paper. No Additional Materials are required.

Candidate Name						
Centre Number			andidate umber			

READ THESE INSTRUCTIONS FIRST

Write your name, Centre number and candidate number in the spaces at the top of this page. Write in dark blue or black pen in the spaces provided on the Question Paper. You may use a pencil for any diagrams, graphs, or rough working. Do not use staples, paper clips, highlighters, glue or correction fluid.

Answer all questions.

The number of marks is given in brackets [] at the end of each question or part question. You should use names, not symbols, when describing all reacting chemicals and products formed. You may use a calculator.

DO NOT WRITE IN THE BARCODE.

DO NOT WRITE IN THE GREY AREAS BETWEEN THE PAGES.

For Examiner's Use

This document consists of **16** printed pages and **4** blank pages.



1 (a) Name the apparatus shown below.

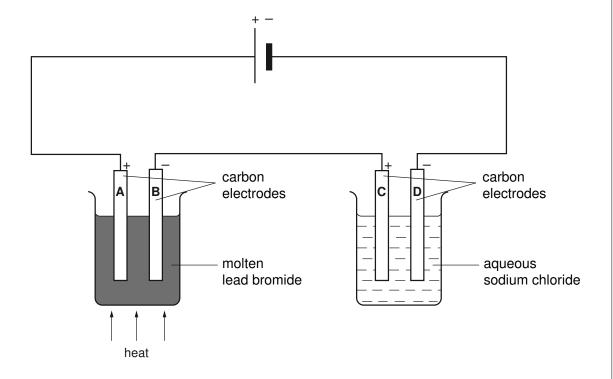
	10 20 30 40 50	Examiner's Use
(b) Wh	nat is the volume of the gas in the apparatus?	

For Examiner's Use

mag	nes	nt added 150 cm ³ of 0.080 mol/dm ³ barium chlorum sulphate. itate of barium sulphate was produced.	ride to 100 cm ³ of 0.15 mol/dm ³
(a)	Des	cribe the colour of the precipitate.	
			[1]
(b)		v could the precipitate be removed from the mixture	
	Cal	culate the number of moles of barium chloride and eriment.	
	(i)	barium chloride	
((ii)	magnesium sulphate	moles
			moles [2]
(d)	Usi	ng your answers to part (c),	
	(i)	deduce the number of moles of barium sulphate p	roduced.
			moles
((ii)	Give the formula of barium sulphate.	
(iii)	Calculate the mass of barium sulphate produced. (A_r : Ba, 137; S, 32; O, 16)	
			g [4]

3 A student electrolysed lead bromide and aqueous sodium chloride in the apparatus shown below.

For Examiner's Use



Each of the electrodes is labelled with a letter.

(a)	Why was it necessary for lead bromide to be molten?	
-----	---	--

.....[1]

(b) (i) What was produced at electrode A?

(ii) What was the appearance of this product?

(iii) What was produced at electrode B?

.....

(iv) Where did this product collect?

[4]

(C)	test to confirm its presence.				
	(i)	the gas produced at C			
		test for this gas			
	(ii)	gas produced at D			
		test for this gas			
		[4]			
(d)	Wh	at change should be made so that sodium is produced at one of the electrodes?			
		[1]			

For questions 4 to 8 inclusive, place a tick in the box against the best answer.

For Examiner's Use

4 A student did a series of experiments in which a halogen was displaced from a salt by the addition of another halogen.

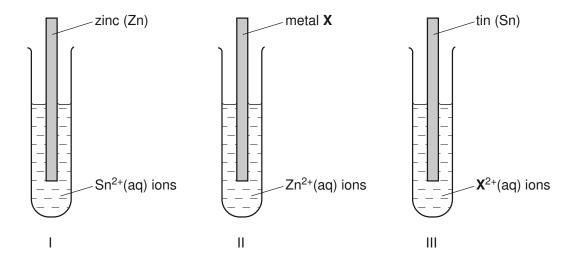
Which result was not correct?

	halogen	salt	halogen produced	
(a)	Br	KCl	Cl	
(b)	Br	KI	I	
(c)	Cl	KBr	Br	
(d)	Cl	KI	I	

5 Three test tubes each contained an aqueous solution into which a piece of metal was dipped.

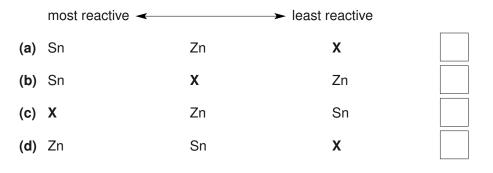
For Examiner's Use

Metal X is an unknown metal.



After several minutes reactions were taking place in tubes I and II but not in III.

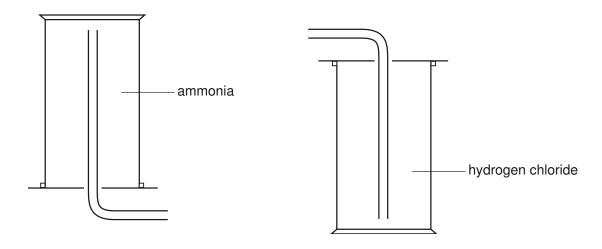
What did this indicate about the relative reactivities of these metals.



6 Ammonia and hydrogen chloride cannot be collected by the displacement of water. They are collected by the methods shown below.

For Examiner's Use

What deductions can be made about the properties of the two gases?



	amm	ionia	hydroge		
	density	solubility in water	density	solubility in water	
(a)	more dense than air	insoluble	less dense than air	insoluble	
(b)	less dense than air	soluble	more dense than air	soluble	
(c)	more dense than air	insoluble	less dense than air	soluble	
(d)	less dense than air	soluble	more dense than air	insoluble	

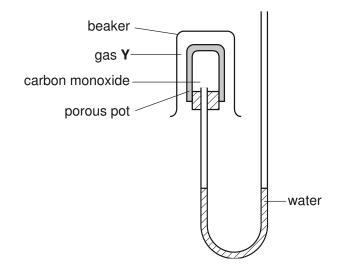
7 A student did some tests on ethanoic acid. Which result was incorrect?

	test	result	
(a)	add sodium carbonate effervescence		
(b)	litmus paper	turned red	
(c)	warm with ethanol together with two drops of concentrated sulphuric acid	a sweet smelling liquid	
(d)	warm with acidified potassium dichromate(VI)	solution turns green	

For Examiner's Use

[1]

8 A beaker of an unknown gas **Y** was inverted over a porous pot containing carbon monoxide as shown. The apparatus was left for a while but the water level did not change.



The gas Y could have been

- (a) ammonia,
- (b) carbon dioxide,
- (c) chlorine,
- (d) nitrogen.

[A_r: N, 14; H, 1; C, 12; O, 16; Cl, 35.5.]

9 Hydrated sodium carbonate has the formula $Na_2CO_3.xH_2O$ where x is a whole number.

For Examiner's Use

A student determined the value of x in the formula by titrating an aqueous solution of sodium carbonate with 0.080 mol/dm³ hydrochloric acid (solution **F**)

A sample of $Na_2CO_3.xH_2O$ was placed in a previously weighed container, which was then reweighed.

Mass of container + $Na_2CO_3.xH_2O$ = 5.71g Mass of container = 3.73g

(a) Calculate the mass of Na₂CO₃.xH₂O.

.....g [1]

The sample of $Na_2CO_3.xH_2O$ was dissolved in distilled water and made up to a 250 cm³ solution. This was solution **G**.

25.0 cm3 of **G** was transferred to a conical flask.

(b) Which piece of apparatus is most suitable for this purpose?

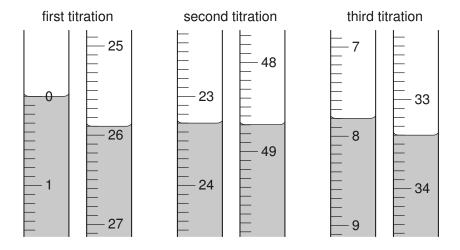
.....[1]

Two drops of methyl orange indicator were added to **G**. Solution **F** was run in from a burette until an end point was reached.

(c) What was the colour change at the end point?

The colour changed fromtoat the end point. [1]

Three titrations were done. The diagrams below show parts of the burette with the liquid levels before and after each titration.



(d) Use the diagrams to complete the following table.

For Examiner's Use

	titration	first	second	third	
	final reading/cm ³				
	initial reading/cm ³				
	volume of solution F/cm ³				
	best titration results (✔)				
	Summary				
	Tick (✔) the best ti	tration results. Usin	g these results, the	average volume of	F was
	cm ³ .				[4]
(e)	Calculate the number (d).	er of moles of hydro	chloric acid in the av	verage volume calcu	lated in
				m	oles [1]
Sod	ium carbonate reacts	s with hydrochloric a	cid according to the	following equation.	
	Na ₂ CO ₃ +	2HCl ->	- 2NaCl + CO ₂	+ H ₂ O	
(f)	Calculate the numb moles of hydrochlori			reacts with the nu	mber of
	Tholes of Hydrocillon	c acid calculated iii	(<i>c</i>).		
				m	oles [1]
(g)	Calculate the number	er of moles of sodiur			0.00[.]
(3)					
				m	oles [1]

For Examiner's Use

(h)	Calculate the relative molecular mass of sodium carbonate Na_2CO_3 . [A_r : Na , 23; C , 12; O , 16.]
	[1]
(i)	Using your answers to (g) and (h), calculate the mass of sodium carbonate, $\rm Na_2CO_3$, in 250 cm ³ of solution G.
	g [1]
(j)	By subtracting your answer in (i) from your answer in (a), calculate the mass of water in the original sample of hydrated sodium carbonate.
	g [1]
(k)	Using your answers in (i) and (j) in the following formula, calculate the value of x in $Na_2CO_3.xH_2O$.
	$x = \frac{106 \times \text{answer (j)}}{18 \times \text{answer (i)}}$
	[1]

10 The following table shows the tests a student did on substance L and the conclusions made from the observations. Complete the table by describing these observations and suggest the test and observation that led to the conclusion in test 4.

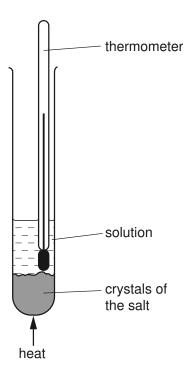
For Examiner's Use

	test	observation	conclusion
1	L was dissolved in water and the solution divided into three parts for tests 2, 3 and 4.		L is a compound of a transition metal
2	(a) To the first part, aqueous sodium hydroxide was added until a change was seen.(b) An excess of aqueous		L may contain Fe ³⁺ ions.
	sodium hydroxide was added to the mixture from (a).		
3	(a) To the second part, aqueous ammonia was added until a change was seen.		The presence of Fe ³⁺ ions is confirmed.
	(b) An excess of aqueous ammonia was added to the mixture from (a).		
4			L contains NO ₃ ⁻ ions.

Conclusion: the formula for substance **L** is[10]

11 A student found the solubility of the salt potassium chlorate(V), in water using the apparatus shown below.

For Examiner's Use

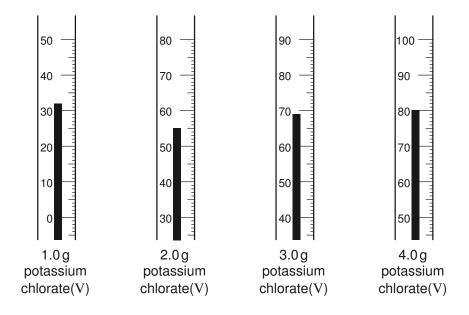


10 g of water was put into a boiling tube. To this $0.5\,\mathrm{g}$ of potassium chlorate(V) was added. The tube and its contents were heated until the solid dissolved. The tube was allowed to cool. At the first sign of solid appearing the temperature was taken. The experiment was repeated using $1.0, 2.0, 3.0, \mathrm{and}\ 4.0\,\mathrm{g}$ of potassium chlorate(V).

Question 11 continues overleaf.

(a) The thermometer stems below show the temperature at which the solid appeared. Use these values to complete the table below.

For Examiner's Use



mass of potassium chlorate(V) in 10 g of water	0.5 g	1.0 g	2.0 g	3.0 g	4.0 g
temperature/°C at which potassium chlorate(V) appears	10				

[2]

The experiment was repeated for the salt potassium chloride, the results for which are shown in the table below.

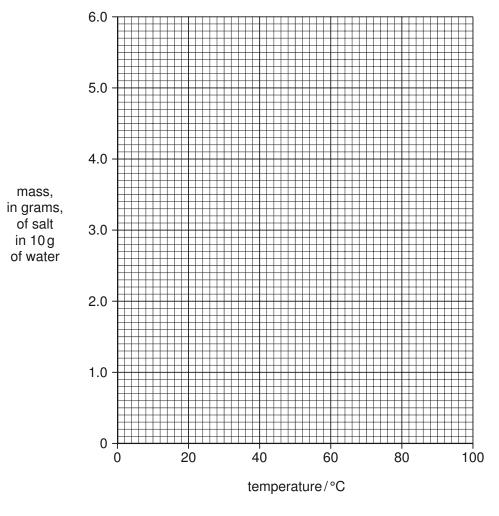
mass of potassium chloride in 10 g of water	3.5	4.0	4.5	5.0
temperature / °C at which potassium chloride appears	10	33	56	80

(b) Plot the results for both potassium chlorate(V) and for potassium chloride on the grid opposite.

Join the points for potassium chlorate(V) with a smooth curved line and those for potassium chloride with a straight line.

Extend each line in both directions, so that at the lower ends each line crosses the vertical axis and at the upper ends the lines cross. Use the resulting lines to answer the following questions.





(c) What is the mass of each compound that dissolves in 10 g of water at 0 °C?

(i)	Potassium chlorate(V)	g
	Potassium chloride	g

(ii) At what temperature is the solubility of each salt the same?

 	 °C
	[3]

[4]

(d) The solubility of a salt is defined as the maximum mass of salt that will dissolve in 100 g of water at a given temperature.
Calculate the solubility of both potassium chlorate(V) and potassium chloride at the

Calculate the solubility of both potassium chlorate(V) and potassium chloride at the temperature you have given in (c)(ii).

|--|

(e) The student was given a boiling-tube containing 3.0 g of potassium chlorate(V) in 10.0 g of water at a temperature of 40 $^{\circ}$ C

Describe the appearance of the contents of the tube.

.....[1]
© UCLES 2005 5070/04/M/J/05

Permission to reproduce items where third-party owned material protected by copyright is included has been sought and cleared where possible. Every reasonable effort has been made by the publisher (UCLES) to trace copyright holders, but if any items requiring clearance have unwittingly been included, the publisher will be pleased to make amends at the earliest possible opportunity.

University of Cambridge International Examinations is part of the University of Cambridge Local Examinations Syndicate (UCLES), which is itself a department of the University of Cambridge.