UNIVERSITY OF CAMBRIDGE INTERNATIONAL EXAMINATIONS General Certificate of Education Ordinary Level

ECONOMICS 2281/01

Paper 1 Multiple Choice

October/November 2005

1 hour

Additional Materials: Multiple Choice Answer Sheet

Soft clean eraser

Soft pencil (type B or HB is recommended)

READ THESE INSTRUCTIONS FIRST

Write in soft pencil.

Do not use staples, paper clips, highlighters, glue or correction fluid.

Write your name, Centre number and candidate number on the answer sheet in the spaces provided unless this has been done for you.

There are **forty** questions on this paper. Answer **all** questions.

For each question there are four possible answers A, B, C and D. Choose the one you consider correct and record your choice in **soft pencil** on the separate answer sheet.

Read the instructions on the answer sheet very carefully.

Each correct answer will score one mark. A mark will not be deducted for a wrong answer. Any rough working should be done in this booklet.

© UCLES 2005

1	Wh	at is the basic economic problem facing all economies?
	Α	inequality of income
	В	insufficient resources
	С	low economic growth
	D	shortages of skilled labour
2	Wh	at occurs in a planned economy but not a market economy?
	Α	allocation by the government
	В	allocation by the price system
	С	economies of scale
	D	specialisation
3	A g	overnment spends \$100 m on employing extra teachers instead of extra nurses.
	Wh	at will be the opportunity cost of this?
	Α	\$100 m
	В	the cost of training extra teachers
	С	the extra nurses
	D	the reduction in unemployment among teachers
4	and	vas reported in 2002 that South Africa, a mixed economy, would face sharp increases in air d water pollution unless action was taken to develop environmentally friendly policies for its zens.
		y is a mixed economic system thought to be a satisfactory means of achieving vironmentally friendly development?
	Α	because all development is paid for by the government
	В	because it allows external costs to be considered
	С	because it ensures development at lowest cost
	D	because it is the most productive system
5	Wh	at is least likely to be a function of a trade union?
	Α	improving working conditions
	В	reducing the cost of labour

© UCLES 2005 2281/01/O/N/05

representing members' interests

securing adequate pay for members

C

6 A shopkeeper runs a business as a sole proprietor.

What does this mean?

- A The business has limited liability.
- **B** The business is owned by shareholders.
- **C** The business is quoted on a stock exchange.
- **D** The profits of the business go to the shopkeeper.
- 7 The table shows changes in the Retail Price Index (Index of Consumer Prices) and percentage changes in money wages, after trade union bargaining, between 2001 and 2004.

	Retail Price Index	annual % change in money wages
2001	100	10
2002	110	10
2003	120	10
2004	130	10

From this we can conclude that between 2001 and 2004 trade union members experienced

- A a fall in average earnings.
- B a fall in real wages.
- **C** a rise in disposable income.
- **D** a rise in purchasing power.
- 8 What is **most** likely to cause a shift in the supply curve for oil?
 - A an increase in purchases of cars
 - B an increase in the price of oil
 - **C** a rise in consumer incomes
 - D the discovery of new oilfields
- **9** Which method of advertising is likely to be the **most** effective for promoting the sales of textbooks?
 - A direct mail
 - B local radio
 - C national television
 - **D** posters on buses and taxis

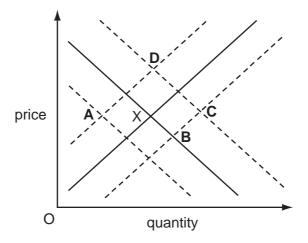
10 In 2003 the US government was asked to stop subsidising tobacco growers.

What would happen if the government agreed?

	output of tobacco	price of tobacco
Α	fall	fall
В	fall	rise
С	rise	fall
D	rise	rise

11 The diagram shows demand and supply curves for a good. The market is in equilibrium at point X.

What would be the new equilibrium position if there were a successful advertising campaign for the good and an increase in the cost of raw materials?



12 In 2002 the world price of cocoa was higher than in 2001.

Which combination of changes in the demand for and the supply of cocoa would always lead to a rise in price?

	demand for cocoa	supply of cocoa
Α	higher	higher
В	higher	lower
С	lower	higher
D	lower	lower

13 A product has a price elasticity of demand that is greater than one.

What will happen to total revenue if the price of the product is reduced by 3 %?

- **A** It will fall by more than 3%.
- B It will fall to zero.
- C It will be unchanged.
- D It will rise.
- 14 What is likely to cause a person's wages to rise?
 - A additional responsibility
 - B falling demand for his output
 - C falling production
 - D rising unemployment
- 15 Which method of payment is a government official most likely to receive?
 - A commission
 - **B** hourly rates
 - **C** piece rates
 - **D** salary
- 16 What might cause a fall in the proportion of income that a person saves?
 - A a rise in income tax
 - B a rise in interest rates
 - C a rise in real incomes
 - **D** a rise in the population
- 17 The table shows the percentages of consumer spending on different items in four countries, which have similar geographical conditions and climate.

Which country is likely to have the highest standard of living?

oountm.	percentage of consumer spending on each item			
country	food	housing	entertainment	
Α	20	30	25	
В	30	25	15	
С	40	25	10	
D	40	20	10	

- 18 Which activity can a small firm carry out more easily than a large firm?
 - A adapting to changing fashions
 - B having specialised managers
 - C raising finance
 - **D** undertaking research and development
- **19** A firm finds that it can increase its production by replacing some of its workers by a machine.

If this happens, what changes occur?

- A Fixed costs increase and variable costs increase.
- **B** Fixed costs increase and it becomes more capital-intensive.
- C Variable costs decrease and it becomes more labour-intensive.
- **D** Variable costs increase and fixed costs decrease.
- 20 Which group has profit maximisation as a goal?
 - A entrepreneurs
 - **B** governments
 - C savers
 - **D** workers
- 21 In 2004 Banco Santander, a Spanish bank, bought Abbey National, a British bank.

What was achieved by this?

- **A** diversification
- **B** horizontal integration
- **C** vertical integration backwards
- **D** vertical integration forwards
- **22** IKEA, the world's largest retailer in home furnishings, opened a new store in Malaysia in 2003.

What was likely to happen to fixed costs, variable costs and profits for IKEA?

	fixed costs	variable costs	profits
Α	decrease	decrease	uncertain
В	decrease	increase	increase
С	increase	increase	uncertain
D	increase	increase	increase

23 The following information relates to a company producing shoes.

total output of pairs of shoes	total costs (\$)	total revenue (\$)
100	1000	1300
200	1800	2200
300	2700	3000
400	3200	3400

What is the profit per pair of shoes when the firm is maximising its profits?

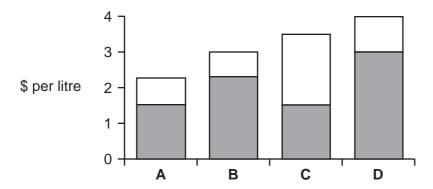
- **A** \$0.50
- **B** \$1.00
- **C** \$2.00
- **D** \$3.00
- 24 Which policy would be most likely to increase the number of people in employment?
 - A introducing a minimum wage
 - B introducing a sales tax
 - C reducing income tax
 - D reducing tariffs on imports
- 25 What is likely to be the main aim of a government policy that increases both progressive taxes and welfare payments?
 - A economic growth
 - **B** full employment
 - C price stability
 - **D** redistribution of income
- 26 During 2004 the price of crude oil rose to record levels.

How would this be likely to affect the balance of payments and the rate of inflation of an oil-importing country in the short run?

	balance of payments	rate of inflation
Α	improve	fall
В	improve	rise
С	worsen	fall
D	worsen	rise

- 27 What is likely to be a disadvantage of economic growth?
 - A Government tax revenue falls.
 - **B** Resources are used up.
 - C The level of unemployment rises.
 - **D** The standard of living of the population falls.
- 28 The diagram shows the price per litre paid for petrol in four countries in a year, and (shaded) the amount of tax included in that price.

If there were no tax on petrol, which country would have the highest petrol price?



29 The table shows some changes in the output of Namibia between 1998 and 1999.

	%
agriculture	+11.7
fishing	+1.3
diamond mining	+9.4
manufacturing	-0.8
construction	-18.3
fish processing	-9.6

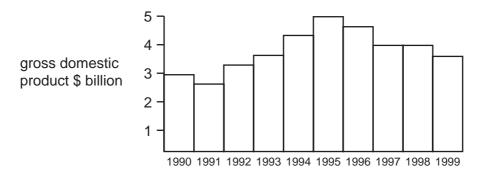
What can be concluded from this information about the Namibian economy between 1998 and 1999?

- A Exports of fish increased.
- **B** Namibia's primary sector production became more important.
- C Stocks of fish increased.
- **D** Unemployment rose by 0.8% in manufacturing.

30 90 % of Zambia's foreign exchange used to come from copper exports. In the late 1980s, world copper prices collapsed, putting a severe strain on the economy.

What does this information suggest?

- A The national income of Zambia increased.
- **B** The Zambian balance of payments worsened.
- **C** Zambia could become dependent on service industries.
- **D** Zambia could afford more imports.
- **31** The diagram gives data for an economy from 1990 to 1999.



What can be deduced about the state of the economy in 1991 and 1995?

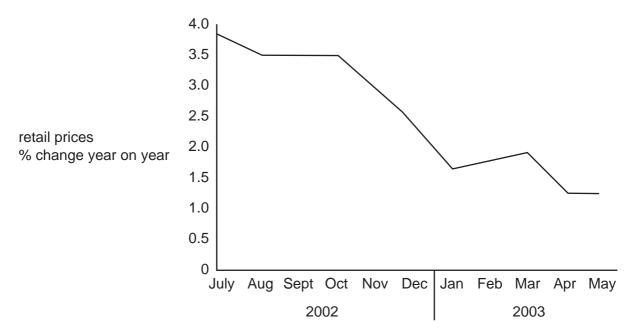
	1991	1995
Α	budget surplus	budget deficit
В	inflation	deflation
С	recession	boom
D	trade deficit	trade surplus

- **32** Which group is **most** likely to benefit from inflation?
 - A debtors
 - **B** retirement pensioners
 - C salaried officials
 - D unemployed persons

33 A UK government minister stated that increased immigration would benefit the UK.

What might be the immediate advantage of increased immigration to the UK?

- A greater availability of skilled people
- **B** greater demand on the UK's resources
- C greater dependent population
- D greater pressure for wage increases
- 34 The graph shows the changes in retail prices for a country from July 2002 to May 2003.



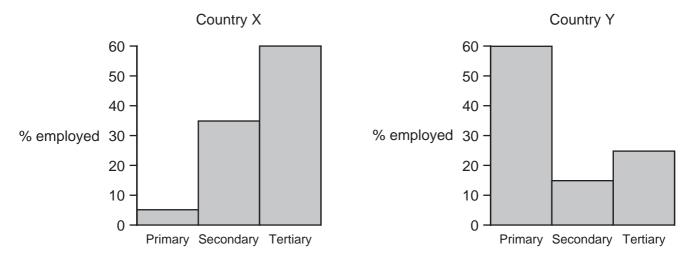
According to the graph,

- A retail prices fell from October 2002 to January 2003.
- **B** retail prices remained constant between September and October 2002.
- **C** the rate of inflation fell each month throughout the period.
- **D** the rate of inflation fell over the period.
- **35** The table shows information about four countries.

Which country is likely to be the least developed?

country	% population in urban areas	birth rate	death rate	% population under 15	% population over 60
Α	86	16	8	25	10
В	76	13	6	23	9
С	69	30	8	37	5
D	75	13	10	21	14

36 The charts show the distribution of employment between the three sectors in Countries X and Y.



Which statement is true about Country X compared with Country Y?

- **A** Country X employs more people in the service industries.
- **B** Country X enjoys lower living standards.
- **C** Country X has a higher proportion of workers in manufacturing.
- **D** Country X produces more agricultural products.
- **37** The table shows birth and death rates per thousand people.

	birth rate 1980	death rate 1980	birth rate 1997	death rate 1997
Argentina	24	9	20	8
Brazil	31	9	21	7
Uruguay	19	10	18	10
Venezuela	33	6	25	5

Assuming there was no migration, what does the table show?

- A Between 1980 and 1997 all countries reduced their death rates.
- **B** In 1980 Brazil's population had the lowest rate of growth.
- **C** In 1997 Venezuela's population had the highest rate of growth.
- **D** Uruguay's population fell between 1980 and 1997.

- 38 Which economic argument is in favour of free trade?
 - A It allows countries to benefit from comparative advantage.
 - **B** It encourages the protection of domestic industries.
 - **C** It helps declining industries by slowing the rate of decline.
 - **D** It results in the expansion of all industries in a country.
- 39 The table shows the main source of export earnings by product for selected countries.

country	product	% of export earnings
W	diamonds	80 %
X	sugar	90 %
Y	cars	55 %
Z	oil	80 %

From this table we can conclude that

- A all these countries specialise in the production of primary products.
- **B** W and X specialise in the production of tertiary products.
- **C** the largest % of export earnings from Y is from the sale of secondary products.
- **D** export earnings of W and Z are identical.
- 40 How is the social benefit of an activity calculated?
 - A private benefit minus positive externalities
 - **B** private benefit minus private cost
 - C private benefit plus negative externalities
 - **D** private benefit plus positive externalities

Permission to reproduce items where third party owned material protected by copyright is included has been sought and cleared where possible. Every reasonable effort has been made by the publisher (UCLES) to trace copyright holders, but if any items requiring clearance have unwittingly been included, the publisher will be pleased to make amends at the earliest possible opportunity.

University of Cambridge International Examinations is part of the University of Cambridge Local Examinations Syndicate (UCLES), which is itself a department of the University of Cambridge.